

554FB3D8

E-TOUCH AB

PRODIS-GUT Certificate

The article mentioned meets the test criteria of Gemeinschaft umweltfreundlicher Teppichboden e.V.

Short description of the textile floor covering

Type of production:	pile carpet acc. EN 1307:2014 - tufted
Type of surface:	cut pile - multicoloured plain
	100% PA6
Type of backing:	textile backing - woven - man-made fibres

Harmful substances

The bans on use and thresholds, if applicable, in particular for SVHCs, carriers, azo dyes, allergenic and carcinogenic dyes, heavy metals chlorophenols (e.g. PCP), biocidal substances, phthalates and other softeners, halogenised flame retardants and Sb₂0₃ as well as inorganic fibres specified in the GUT criteria have been met.

Formaldehyde

The ban on the use of adjuvants containing or splitting off formaldehyde have been met. The formaldehyde emissions are < 10 μ g/m³.

VOC emissions

Threshold in µg/m ³	3 da	ays	28 days
TVOC (C ₆ -C ₁	₆): 25	50	100
VOC without NI		0	50
SVOC (C ₁₆ -C ₂	₃): 3	0	30
R-valu	ie: 1,	0	1
HCH	0: 1	0	4
carcinogenio	s: r	not dete	ectable
benzen	e: r	not dete	ectable

The limit values for VOC emissions indicated alongside, determined in accordance with the test chamber process (ISO 16000-6 or EN 10580), have been met. The test was made 3 days, or, where required, 28 days after placement into the chamber.

The evaluation of the emissions and the calculation of the R value were based on the then current LCI list of the AgBB.

Odour

The product has passed the odour test with at least the grade 3. A slight odour of low intensity is permissible in new merchandise.

Shares of recycled materials

The requirements regarding the content of contaminants and the emission behaviour apply unrestrictedly also to products whose manufacture included the use of recycled materials. The use of recycled raw materials (e.g. pile fibres) must be indicated when the manufacturer registers the article.

For a complete list of all limit values and test criteria see

www.gut-ev.de

Aachen,

16.05.2018



s certificate was issued electronically and requires no further signature

D-52068 Aachen, Schönebergstrasse 2

PRODIS

THE COMPREHENSIVE EUROPEAN PRODUCT INFORMATION SYSTEM FOR TEXTILE FLOORCOVERINGS

GUT Product Test Criteria and limit values

The GUT Signet can be granted only to members of Gemeinschaft umweltfreundlicher Teppichboden e.V. (Only manufacturers of textile floorcoverings can become members)

The use of the substances listed below is either forbidden or GUT has specified limit values for the substances that must not be exceeded.

ORGANIC CARRIERS (DYEING ACCELERANTS)

There is a ban on the use of the carriers listed.

Di-, tri-, tetra-, penta- and hexachlorobenzenes; di-, tri-, tetra- and pentachlorotoluenes

AZODYES

There is a ban on the use of dyes and pigments which, under reductive conditions, release carcinogenic amines.

4-aminodiphenyl, benzidine, 4-chloro-o-toluidine, 2-naphthylamine, o-amino-azotoluene, 2-amino-4-nitrotoluene, p-chloroaniline, 2,4-diaminoanisol, 4,4'-diaminodiphenylmethane, 3,3'-dichlorobenzidine, 3,3'-dimethoxybenzidine, 3,3'-dimethylbenzidine, 3,3'-dimethyl-4,4'-diaminodiphenylmethane, p-cresidine, 4,4'-methylene-bis-(2-chloroaniline), 4,4'-oxydianiline, 4,4'-thiodianiline, o-toluidine, 2,4-diaminotoluene, 2,4,5-trimethylaniline, o-anisidine, p-amino-azobenzene*, 2,4-xylidine, 2,6-xylidine, 6-amino-2-ethoxynaphthaline**, 4-amino-3-fluorophenol** (*not identifiable, **special procedure required)

DISPERSE DYES

There is a ban on the use of the dyes listed, which are classified as "allergising".

C.I. Disperse Blue 1, -3, -7, -26, -35, -102, -106 and -124, C.I. Disperse Orange 1, -3, -37/76, C.I. Disperse Red 1, -11 and -17, C.I. Disperse Yellow 1, -3, -9, -39 and -49

CARCINOGENIC DYES

There is a ban on the use of the dyes listed, which are classified as "carcinogenic".

C.I. Acid Red 26, C.I. Basic Red 9, C.I. Direct Red 28, C.I. Direct Blue 6, C.I. Disperse Blue 1, C.I. Disperse Yellow 3, C.I. Direct Black 38

HEAVY METALS

Dyes and pigments containing the listed heavy metals as ingredients of the dyeing component must not be used to dye the pile material. The limit value for the total heavy metal content of a fitted carpet is 100 mg/kg.

Pb (lead), Cd (cadmium), Hg (mercury), Cr (chromium total) or Cr(VI)

FLAME RETARDANTS

There is a ban on the use of the halogenous and phosphorous flame retardants listed.

PBB, TRIS, TEPA, SCCPs, PeBDE (pentabromodiphenylether)

GUT test procedure No. 3

GUT test procedure No. 4

GUT test procedure No. 5



GUT test procedure No. 1

GUT test procedure No. 2

GUT test procedure No. 6

ACTIVE BIOCIDAL SUBSTANCES

For the biocides listed that may be contained as active substances in respective formulations there is either a ban on their use or a limit value was specified for the respective active substance or group of active substances.

- 1) There is a ban on the use of products containing **TBT**.
- 2) The limit value for the **chlorophenols**, pentachlorophenol and tetrachlorophenol (PCP and TeCP), is 0.1 mg/kg.
- 3) For **orthophenylphenol** (OPP), there is a limit value of 1 mg/kg.
- For the **chlororganic pesticides** listed, there is a limit value of 0.04 mg/kg for each individual substance and of 1 mg/kg for the sum of all components, respectively.
 o,p' and p,p' –DDE, –DDD and –DDT, α, β, δ, ε-hexachlorocyclohexane, aldrine, dieldrine, endrine, heptachlor,

heptachloroepoxide, hexachlorobenzene, lindane, methoxychlor, mirex, toxaphene, * α -and , β -endosulphane

- 5) For the **phosphororganic pesticides** listed, there is a limit value of 0.04 mg/kg for each individual substance and of 1 mg/kg for the sum of all components, respectively. Diazinon, dichlorofenthion, dichlorophos**, malathion**, parathion-ethyl, parathion-methyl*, trifluralin (*special procedures required, **other identification limits).
- 6) For the **herbicides**, 2,4,5-T and 2,4-D, there is a limit value of 0.04 mg/kg for each individual substance and of 1 mg/kg for the sum of all components, respectively.
- 7) Except for permethrine, there is a ban on the use of all **pyrethroids** for the protection of wool against moths and beetles.
- 8) As moth- and beetle-proofing agent for the sole finishing of woollen fitted carpets, **permethrine** may be used up to a maximum limit of 210 mg/kg. Application must be conducted in compliance with a prescribed procedure.

EMISSIONS FROM TEXTILE FLOORCOVERINGS

Volatile organic components from textile floorcoverings are determined in compliance with the test-chamber process. The following limit values are specified for the components listed.

TVOC	300 μg/m³	
VOC without LCI	100 µg/m³	Test chamber method (EN 13419; 1+2; ISO 16000). The test is performed 72h
R-Value	≤]	after $t = 0$. For calculation and evaluation
SVOC (C_{16} to C_{22})	30 µg/m³	of the R-value, the actual LCI-Value List as published by AgBB* is used.
Cancerogenic Substances (EU-list Class 1 a. 2)	n.n.	

* Ausschuss zur gesundheitlichen Bewertung von Baumaterialien

ODOUR

GUT test procedure No. 9

GUT test procedure No. 10

The material tested should only have the low-intensity odour typical of a new product.

The test mark following appraisal by a team of 7 persons must be a value < 4.

REQUIREMENTS ON LATICES

The latices used for coating must meet the following requirements on the residual monomer content.

For the individual substances styrene and 4-PCH, the limit value is 200 mg/kg of latex, and for ethylbenzene and 4-VCH, the limit value for each is 50 mg/kg of latex.

The limit value of the sum for all 4 components is 400 mg/kg of latex.

For the manufacture of foam coatings, there is a ban on the use of the vulcanisation accelerator Zn-diethyldithiocarbamate (ZDEC).

GUT test procedure No. 8

DECLARATION OF PERFORMANCE

DOP: 1011#IE0ACL

1. Unique identification code of the product-type:

1011#IE0ACL

2. Type, batch or serial number or any other element allowing identification of the construction product as required pursuant to Article 11(4):

E-TOUCH AB - Textile floor covering - pile carpet acc. EN 1307:2014

3. Intended use or uses of the construction product, in accordance with the applicable harmonised technical specifi- cation, as foreseen by the manufacturer:

For use as floor covering in buildings (see EN 14041) according to the manufacturer's specifications.

4. Name, registered trade name or registered trade mark and contact address of the manufacturer as required pursuant to Article 11(5):

Balta Industries NV/Division ITC - Kanegemstraat 15 - B - 8700 Tielt

5. Where applicable, name and contact address of the authorised representative whose mandate covers the tasks specified in Article 12(2):

- - -

6. System or systems of assessment and verification of constancy of performance of the construction product as set out in Annex V:

System 3

7. In case of the declaration of performance concerning a construction product covered by a harmonised standard: Name of the notified test laboratory, that has issued the certificate of conformity of the factory production control, inspection reports and calculation reports (if relevant).

CRET; Centre de recherches et d'etudes techniques du tapis Rue du vert bois, Zone industrielle, P.O. Box 30 F - 59531 Neuville-en-Ferrain Cedex

Notified Body

8. In case of the declaration of performance concerning a construction product for which a European Technical Assessment has been issued:

not applicable

9. Declared performance

Essential characteristics	Performance	Harmonised technical specification
Reaction to fire	C _{II} -s1	EN 14041:2008-05
Content of Pentachlorophenol	° DL PCP	EN 14041:2008-05
Formaldehyd Emissions	Î NA Hcho	EN 14041:2008-05
Slip resistance	R T	EN 14041:2008-05
Electrical behavior (dissipative)	NPD	EN 14041:2008-05
Electrical behavior (conductive)	NPD	EN 14041:2008-05
Electrical behavior (antistatic)		EN 14041:2008-05
Thermal conductivity [W/mK]	0.065	EN 14041:2008-05
Water-tightness	NPD	EN 14041:2008-05

10. The performance of the product identified above is in conformity with the set of declared performance/s. This declaration of performance is issued, in accordance with Regulation (EU) No 305/2011, under the sole responsibility of the manufacturer Signed for and on behalf of the manufacturer by:

> Luc Nelis, Production Manager (name and function)

08.05.2018, Tielt (place and date of issue)

(signature)

2013/084

certificate of constancy of performance



REACTION TO FIRE CLASSIFICATION REPORT N° 2013/084-1 (English report of classification report RC 2013/084)


According to EN 13501-1 (2007) + A1 (2013)

Notification by the French Government to the European Commission under n° NB 2401 Regulation (UE) n° 305/2011

Sponsor :	BALTA INDUSTRIES N.V / DIVISION I.T.C Kanegemstraat 15 B 8700 TIELT BELGIUM
Product name :	Products group Tufted carpet 100 % polyamide (Updated)
Description :	Textile floor coverings (EN 1307 family) (see detailed description in paragraph 2)
Date of issue :	20/09/2018

The indicated classification does not prejudge the conformity of marketed materials with the samples submitted to the tests and under no circumstances, this document should not be considered as type approval or certification of the product in the sense of the L 115-27 article of the consumption's code of the law dated June 3^{rd} 1994.

The reproduction of this classification report is only authorised in its integral form. It comprises 5 pages



1. Introduction

This classification report defines the classification assigned to the above-mentioned product (s) in accordance with the procedures given in the NF EN 13501-1 standard: September 2007 & A1 (2013).

2. Details of classified product

- 2.1. <u>Product standard</u> NF EN 14041 (2005):" Resilient, textile and laminate floor coverings - Essential characteristics".
- 2.2. <u>Product description</u> Tufted pile carpet 100% polyamide on woven polypropylene backing (EN 1307 family).

Tested loose laid over a fibre-cement board classified $A1_{\rm fl}$ or $A2_{\rm fl}$ with a density (1800 ± 200) kg/m³ and thickness (8 ± 2) mm.

Use surface: 100 % polyamide. Nominal mass per unit area : 1350 to 2620 g/m² Nominal effective pile thickness : 2,1 to 10,3 mm

3. Test reports and tests results in support of this classification

3.1. Tests reports

Name of laboratory	Name of sponsor	Test report N°	Test method
C.R.E.T.	BALTA INDUSTRIES N.V / DIVISION I.T.C Kanegemstraat 15 B 8700 TIELT BELGIUM	RL 2017/114 + classification report 2017/032-1 (21/02/2017)	EN ISO 9239-1

Name of laboratory	Name of sponsor	Test report N°	Test method
	BALTA INDUSTRIES N.V / DIVISION I.T.C	RL 2013/392 +	
C.R.E.T.	Kanegemstraat 15 B 8700 TIELT BELGIUM	classification report 2013/076-1 (28/11/2013)	EN ISO 9239-1

Name of laboratory	Name of sponsor	Test report N°	Test method
C.R.E.T.	BALTA INDUSTRIES N.V / DIVISION I.T.C Kanegemstraat 15 B 8700 TIELT BELGIUM	RL 2018/673 + classification report 2018/162-2 (19/09/2018)	EN ISO 9239-1

3.2. Tests results

Classes of reaction to fire for textile floor coverings, classified without further testing.

EN ISO 11925-2	Classification E _{fl}
	the standard EN 14041 and are classified without further testing (CWFT)
Test method	MAESTRO AB» - « E-TOUCH AB » meet the requirements of table 2 of
Test method	The floorings «TRIANON AB / TN + dessin AB» - « MASTER AB -

				Results
Test method	Product	Number of tests	Parameters	Continuous parameters : mean value
EN ISO 9239-1 TRIANON AB / TN + dessin AB (classification report CRET 2017/032-1)	TRIANON AB / TN +		Critical heat flux (kW/m ²)	≥ 4,5
	3	Smoke (% X min)	≤ 750	

				Results
Test method	Product	Number of tests	Parameters	Continuous parameters : mean value
EN ISO 9239-1 MAESTRO AB (classification report CRET 2012/076-1)	and the second se		Critical heat flux (kW/m ²)	≥ 4,5
	3	Smoke (% X min)	≤ 750	

				Results
Test method	Product	Number of tests	Parameters	Continuous parameters : mean value
EN ISO 9239-1 (Classif	E-TOUCH AB (Classification report	2	Critical heat flux (kW/m ²)	\geq 8,0
	CRET 2018/162-2)	3	Smoke (% X min)	≤ 750

4. Classification and field of application

4.1. Reference of classification

This classification has been carried out in accordance with EN 13501-1 :2007 & A1 (2013).

4.2. Classification

Fire behaviour		Smoke production
C _{fl}	-	s1

Classification : Cfl-s1

4.3. Field of application

This classification is valid for the following end use applications :

Loose laid over fibre-cement A2_{fl} or A1_{fl} class with a density \geq 1350 kg/m³.

This classification is valid for the following product parameters :

- A nominal mass per unit area of: 1350 to 2620 g/m²
- A nominal effective pile thickness of : 2,1 to 10,3 mm

The classification of the product family is valid for the following trademarks :

AKROPOLIS AB AKTUA AB AKZENTO AB AMADEO AB ARISTOCRAT AB **ART DECO AB** ARTE AB / AT + dessin AB **ARTO AB** ARUNDEL AB / AD + dessin AB **BAROQUE AB BELGRAVIA AB BELLEVUE AB BELVEDERE AB BIRKDALE AB BRIDGEFORD AB CAVALLI AB CHABLIS AB CHAMBORD AB CHIC AB COLUMN AB** CONSUL AB / CS + dessin AB **CORONET AB CRYSTAL PALACE AB E-GRID AB E-MAJOR AB E-ROCK AB E-TOUCH AB FEMI AB FLOXIMO AB** FORTISSIMO AB **GALLERIA AB GRANATA AB HERCULES AB HERITAGE NEW AB KREA AB MAESTRO AB** MARQUIS AB / MQ + dessin AB MASTER AB MONOGRAM AB / MG + dessin AB **PAGEANT AB** PALACE NEW AB **PODIUM AB** PROGRESSA AB / PG + dessin AB PROJECTA AB / PJ + dessin AB **PROMENADE AB / PM + dessin AB PROMINENT AB** PROSPECTA (NEW) AB / PP (NEW) + dessin AB PROVIDER AB / PV + dessin AB RICHELIEU AB RIVELLO AB / RV + dessin AB (= LOVE VINTAGE COLLECTION) ROCCA AB ROCKET AB SHERINGTON AB SIRIO AB SIRIO AB SPIRIT AB SPLENDID AB SPONTINI AB TOSCANA AB TREVISO AB TRIANON AB / TN + dessin AB VIENNA AB

5. Limitations

This classification document does not represent type approval or certification of the product.

"The classification assigned to the product in this report is appropriate to a declaration of conformity by the manufacturer within the context of system 3 attestation of conformity and CE marking under the Construction Products Directive.

The manufacturer has made a declaration, which is held on file. This confirms that the products design requires no specific processes, procedures or stages (no addition of flame-retardants, limitation of organic content, or addition of fillers) that are aimed at enhancing the fire performance in order to obtain the classification achieved. As a consequence the manufacturer has concluded that system 3 attestation is appropriate.

The test laboratory has, therefore, played no part in sampling the product for the test, although it holds appropriate references, supplied by the manufacturer, to provide for traceability of the samples tested."

For the SARL C.R.E.T. The Technical Director Marc WELCOMME

End of the classification report



TFI Report 480826-01 Sound

Sound Absorption Impact Sound Insulation

Customer	,
----------	---

BALTA Industries N.V. Division ITC Kanegemstraat 15 8700 Tielt BELGIUM

Product

textile floor covering E-TOUCH AB

This report includes 2 pages and 2 annex(es)

Responsible at TFI

-Senior Engineer-

Dr.-Ing. Heike Kempf Tel: +49 241 9679 171 h.kempf@tfi-aachen.de

Aachen, 12.06.2018

Dr. Alexander Siebel

- Head of the testing laboratory -

The present document is provided with an advanced electronic signature

This report only applies to the tested samples and has been established to the best of our knowledge. Only the entire report shall be reproduced. Under no circumstances, extracts shall be used. Furthermore, we apply the "General Terms and Conditions for the Execution of Contracts" of the TFI Aachen GmbH, also with regard to the order execution.



Testing laboratory, inspection and certification body recognised by the DIBt (Deutsches Institut für Bautechn



TFI Aachen GmbH Charlottenburger Allee 41 52068 Aachen · Germany www.tfi-online.de





1 Transaction

Test order	sound absorption according to EN ISO 354	
	sound impact insulation according to EN ISO 10140	
Order date	07 Mayl 2018	
Your reference	D. Devos	
Product designation	E-TOUCH AB	
TFI sample number	18-05-0029	
2 Product Specification		
Type of manufacture	tufted*	
Type of surface	cut pile*	
Backing	woven textile backing*	
Pattern	tonal effect without pattern	
Colour	grey, light grey	
View		

12.3*

2285*

rugs

*customer information



Thickness [mm] Area density [g/m²] Type of delivery

3 Results

Sound absorption	$lpha_{W}$ = 0,25 (H)
Impact sound insulation	$\Delta L_w = 27 \text{ dB}$

4 Annexes

Sound absorption	SA 480826-01ª
Impact sound insulation	TS 480826-01ª

The annexes marked ^a are based on tests accredited in accordance with EN ISO/IEC 17025.



Testing laboratory, inspection and certification body recognised by the DIBt (Deutsches Institut für Bautechn



TFI Aachen GmbH Charlottenburger Allee 41 52068 Aachen · Germany www.tfi-online.de Page 2 of 2



Annex SA - Sound Absorption Coefficient

1 Transaction	
Product designation	E-TOUCH AB
TFI sample number	18-05-0029
Testing period	04 June 2018
2 Test Method / Requirements	S
EN ISO 354:2003	Measurement of sound absorption in a reverberation room
EN ISO 11654:1997	Sound absorbers for use in buildings – Rating of sound absorption
Deviation from the standard	None
3 Remarks	
None	
4 Measuring Operation	
Test noise:	broadband pink noise
Receive filter:	third octave band filter
Measurement:	2 loudspeaker positions
	6 microphone positions
5 Laboratories	
Test rooms:	laboratory of the TFI Aachen GmbH, Hauptstr. 133, 52477 Alsdorf, Germany
Test method:	reverberation room method
Volume:	211 m³
Total surface:	213 m²
Floor plan:	trapezoidal
Reflectors:	6 aluminium plates 1.0 m x 2.0 m
	7 plywood boards 1.5 m x 1.3 m
	1 aluminium plate 1.8 m x 0.9 m





TFI Aachen GmbH Charlottenburger Allee 41 52068 Aachen · Germany www.tfi-online.de Page 1 of 2



6 Measuring Devices

Real time analyser:	Norsonic Nor140, SN: 1406926
Microphone:	Norsonic Type 1209/21134
Loudspeaker:	2 dodecahedrons

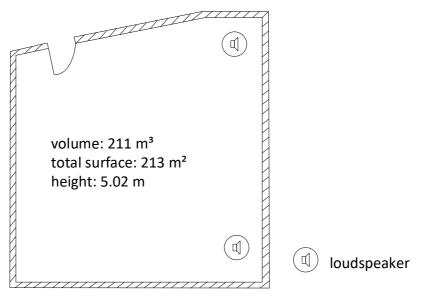
7 Evaluation

The decay curves are determined using the interrupted noise method. Several decay curves measured at one microphone and/or loudspeaker position are averaged in order to reach a sufficient reproducibility. The reverberation time of the room is expressed by the arithmetic mean derived from the total number of all reverberation time measurements in each frequency band.

The equivalent sound absorption area of the test specimen A_T is calculated as the difference between the equivalent sound absorption area of the reverberation room with test specimen A_2 and the equivalent sound absorption area of the empty reverberation room A_1 without test specimen.

The equivalent sound absorption coefficient α_s describes the ratio of the equivalent sound absorption area A_T of a test specimen divided by the area of the test specimen.

The evaluated sound absorption coefficient α_w is a single-number frequency-independent value which equals the value of the reference curve at 500 Hz after shifting it.



Drawing reverberation room



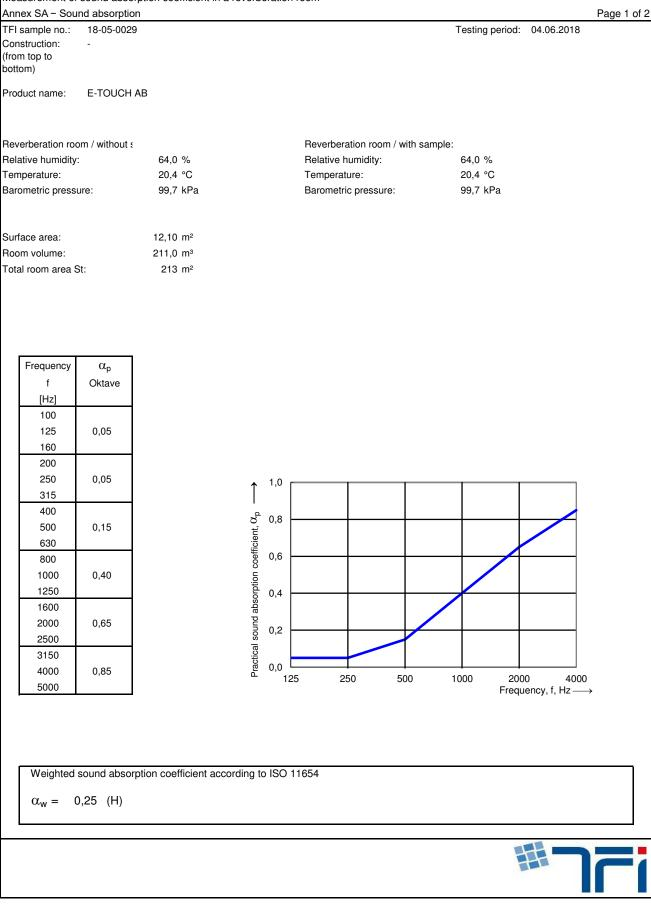
Testing laboratory, inspection and certification body recognised by the DIBt (Deutsches Institut für Bautechn



TFI Aachen GmbH Charlottenburger Allee 41 52068 Aachen · Germany www.tfi-online.de Page 2 of 2

Sound absorption according ISO 11654

Measurement of sound absorption coefficient in a reverberation room



SA 480826-01

Sound absorption according ISO 354

Measurement of sound absorption coefficient in a reverberation room

Weighted sound absorption coefficient according to ISO 11654

 $\alpha_w = 0,25$ (H)

Surface area:	12,10 m ²
Room volume:	211,0 m ³
Total room area St:	213,0 m ²

Frequency	α_{p}	α_{s}	А	T1	T2
[Hz]			[m²]	[s]	[s]
50		0,00	0,0	8,54	8,51
63	0,00	-0,01	-0,1	7,48	7,67
80		0,03	0,4	8,83	8,06
100		-0,01	-0,1	9,64	10,03
125	0,05	0,06	0,8	7,12	6,14
160		0,06	0,7	6,41	5,69
200		0,02	0,2	7,31	6,98
250	0,05	0,07	0,9	6,56	5,63
315		0,06	0,7	5,57	5,02
400		0,07	0,8	5,65	4,96
500	0,15	0,15	1,8	6,03	4,57
630		0,20	2,5	5,93	4,15
800		0,30	3,6	5,69	3,56
1000	0,40	0,39	4,7	5,34	3,06
1250		0,52	6,3	5,48	2,73
1600		0,61	7,4	5,26	2,45
2000	0,65	0,64	7,7	4,97	2,34
2500		0,71	8,6	4,36	2,08
3150		0,78	9,4	3,70	1,83
4000	0,85	0,83	10,1	3,06	1,61
5000		0,93	11,3	2,36	1,33

Reverberation room / without sample:

Relative humidity:	64,0 %
Temperature:	20,4 °C
Barometric pressure:	99,7 kPa

Reverberation room / with sample:

Relative humidity:	64,0 %
Temperature:	20,4 °C
Barometric pressure:	99,7 kPa





SA 480826-01

Page 2 of 2

Annex SA – Sound absorption

TFI sample number:

18-05-0029



Annex TS - Impact Sound Insulation

1 Transaction

Product designation	E-TOUCH AB
TFI sample number	18-05-0029
Testing period	04 June 2018

2 Test Method / Requirements

EN ISO 10140-1:2014	Acoustics - Laboratory measurement of sound insulation of building elements - Part 1: Application rules for certain products
EN ISO 10140-2:2010	Acoustics - Laboratory measurement of sound insulation of building elements - Part 2: Measurement of airborne sound insulation
EN ISO 10140-3:2015	Acoustics - Laboratory measurement of sound insulation of building elements - Part 3: Measurement of impact sound reduction
EN ISO 10140-4:2010	Acoustics - Laboratory measurement of sound insulation of building elements - Part 4: Measurement procedures and requirements
EN ISO 10140-5:2014	Acoustics - Laboratory measurement of sound insulation of building elements - Part 5: Requirements for test facilities and equipment
EN ISO 717-1:2013	Acoustics - Rating of sound insulation in buildings and of building elements - Part 1: Airborne sound insulation
EN ISO 717-2:2013	Acoustics - Rating of sound insulation in buildings and of building elements - Part 2: Impact sound reduction
EN ISO 12999-1: 2014	Acoustics - Determination and application of measurement uncertainties in building acoustics - Part 1: Sound insulation

3 Remarks

None

4 Measuring Operation

Measurement of the impact sound pressure level:	Using 4 fixed microphone positions, with 1 tapping machine position for each microphone position (The single results of the one-third-octave-bands were averaged on an energy basis)
Test surface:	1,00 m x 1,00 m
Category: Connection with the floor:	l loose laid





TFI Aachen GmbH Charlottenburger Allee 41 52068 Aachen · Germany www.tfi-online.de Page 1 of 3



Damage to the sample:	None
Corrections:	airborne sound correction
5 Laboratories	
Test rooms:	Laboratories of the TFI Aachen GmbH, Hauptstrasse133, 52477 Alsdorf, Germany
Sending room (1.04):	V = 52.1 m ³ (with diffusers)
Receiving room (0.01):	4.05 m x 3.95 m x 3.33 m + 2.00 m x 0.98 m x 0.18 m; V = 53.6 m ³ (cuboid room, with diffusers)
Reference floor:	4.27 m x 4.46 m; S = 19.04 m ²
	14 cm concrete slab floor with an area-related mass of m' ~ 322 kg/m ²
Flanking walls:	Lime sand brick walls with light wall facings (facing shell d= 12cm) with an average area-related mass of $m^{\circ} \sim 330 \text{ kg/m}^2$
6 Measuring Devices	
Real time analyser:	Norsonic Nor140, SN: 1406927 Norsonic Nor140, SN: 1406926
Microphone:	Norsonic Type 1209/21135 Norsonic Type 1209/21134
Tapping machine:	NORSONIC, Type 211, SN: 502 (standard tapping machine with 3 feet and 5 hammers according to ISO 10140)

7 Evaluation

The impact sound pressure level generated by the standard tapping machine is measured in the receiving room under a bare heavy floor with and without a floor covering. The impact sound reduction is determined on the basis of the measured values as follows:

 $\Delta L = L_{n,0} - L_n (dB)$

 $L_{n,0}$ Impact sound pressure level without a floor covering (dB)

L_n Impact sound pressure level with a floor covering (dB)

For the evaluation of the weighted reduction in impact sound pressure level ΔLw , the relevant reference curve is shifted in increments of 1 dB towards the measured curve until the sum of unfavourable deviations is as large as possible, but not more than 32 dB.





TFI Aachen GmbH Charlottenburger Allee 41 52068 Aachen · Germany www.tfi-online.de Page 2 of 3



The linear impact sound level ΔL_{lin} is determined according to the following equation:

$$\Delta_{\mathsf{Lin}} = \mathcal{L}_{\mathsf{n},\mathsf{r},\mathsf{0},\mathsf{w}} + \mathcal{C}_{\mathsf{l},\mathsf{r},\mathsf{0}} - (\mathcal{L}_{\mathsf{n},\mathsf{r},\mathsf{w}} + \mathcal{C}_{\mathsf{l},\mathsf{r}}) = \Delta \mathcal{L}_{\mathsf{w}} + \mathcal{C}_{\mathsf{l},\Delta}$$

L _{n,r,w}	is the calculated weighted normalized impact sound pressure level of the reference floor with the floor covering under test
L _{n,r,0,w}	78 dB, calculated from L _{n,r,0} according to Section 4.3.1 of DIN EN ISO 717-2: 2013
C _{I,r}	Spectrum adaptation term for the reference floor with the floor covering to be tested
C _{I,r,0}	-11 dB, spectrum adaptation term for the reference floor with $L_{n,r,0}$ determined according to Annex A, Section A.2.1 of DIN EN ISO 717-2:2013

8 Note

The results are based on measurements performed under laboratory conditions with artificial excitation (standard procedure). The test results are applicable in due consideration of the national provisions and the local circumstances and/or constructions.



Testing laboratory, inspection and certification body recognised by the DIBt (Deutsches Institut für Bautechnil



TFI Aachen GmbH Charlottenburger Allee 41 52068 Aachen · Germany www.tfi-online.de Page 3 of 3

TS 480826-1

Impact sound insulation according ISO 10140-1 Laboratory measurements of the reduction of transmitted impact noise by floor coverings on a heavyweight reference floor Annex TS - Impact sound insulation Page 1 of 2 TFI sample number: 18-05-0029 Testing period: 04.06.2018 Product name: E-TOUCH AB TFI GmbH Installed by: Construction: (from top to bottom) Receiving room: Source room: Volume: 53,6 m³ Volume: 52,1 m³ 21,8 °C 21,9 °C Air temperature: Air temperature: Relative air humidity: 67,7 % Relative air humidity: 60,4 % Static pressure: 99,6 kPa Type of reference floor: Heavyweight _ _ _ _ _ _ Frequency range for rating according to ISO 717-2 60 impact sound reduction, AL, dB L_{n,0} Frequency ΔL 1/3 oct. 1/3 oct. f [Hz] [dB] [dB] 50 60,7 50 4,4 63 62,5 3,1 80 60,1 3,4 100 60,5 6,6 125 65,8 7,3 40 160 61,4 7,3 200 63,8 10,6 250 67,6 14,4 315 64.2 17,6 30 400 65,1 22,6 500 65,2 26,6 630 65,3 31,0 800 66,6 38,3 1000 67,1 45,9 20 1250 67,2 49,7 1600 68,3 52,3 2000 68,4 54,9 2500 67,9 65,4 10 3150 68,8 64,5 4000 67,6 62,8 5000 64,6 61,0 1 too high 0 63 125 250 500 1000 2000 Hz 4000 frequency, f, Hz \longrightarrow Evaluation according to ISO 717-2 $C_{I,\Delta}$ = -12 dB C_{I,r} = 27 dB $\Delta L_w =$ dB 1 The results are based on measurements, which were performed under laboratory conditions with artificial excitation (standard procedure) TT

Impact sound insulation according ISO 10140-1

Laboratory measurements of the reduction of transmitted impact noise by floor coverings on a heavyweight reference floor Annex TS – Impact sound insulation

Evaluation according to ISO 717-2 $\Delta L_w = 27 \text{ dB}$

 $C_{I,\Delta}$ = -12 dB

C_{I,r} = 1 dB

The results are based on measurements, which were performed under laboratory conditions with artificial excitation (standard procedure).

 $\boldsymbol{L}_{n,\boldsymbol{w}}$

Weighted normalized impact sound pressure level Weighted normalized impact sound pressure level Weighted normalized impact sound pressure level

 $L_{n,0,w} \\$ 74 dB = 47 dB = L_{n,r,w} 51 dB =

Frequency	ΔL	L _{n,0}	L _n	L _{n,r}
[Hz]	[dB]	[dB]	[dB]	[dB]
50	4,4	60,7	56,3	
63	3,1	62,5	59,4	
80	3,4	60,1	56,7	
100	6,6	60,5	53,9	60,4
125	7,3	65,8	58,5	60,2
160	7,3	61,4	54,1	60,7
200	10,6	63,8	53,2	57,9
250	14,4	67,6	53,2	54,6
315	17,6	64,2	46,6	51,9
400	22,6	65,1	42,5	47,4
500	26,6	65,2	38,6	43,9
630	31,0	65,3	34,3	40,0
800	38,3	66,6	28,3	33,2
1000	45,9	67,1	21,2	26,1
1250	49,7	67,2	17,5	22,3
1600	52,3	68,3	16,0	19,7
2000	54,9	68,4	13,5	17,1
2500	65,4	67,9	2,5	6,6
3150	64,5	68,8	4,3	7,5
4000	62,8	67,6	4,8	
5000	61,0	64,6	3,6	

53,6 m ³
21,8 °C
67,70 %
99,6 kPa

Source room:	
Volumen:	52,1 m³
Air temperature:	21,9 °C
Relative air humidity:	60,4 %

Type of reference floor:

Heavyweight



TFI sample number:

18-05-0029

TS 480826-01

Page 2 of 2